Purification of Genomic DNA from Saliva Using Oragene® Discover Collection Kits and the Akonni TruTip® Extraction System on the Hamilton Microlab® STAR Liquid Handling Workstation: Rapid, High-Throughput Nucleic Acid Extraction

Application Note

Authors: Tinsley Stokes¹, Dane Brady¹, Kyle Cook², Bobby Chavli² and Rebecca Holmberg¹ Akonni Biosystems, Frederick, MD. ²Hamilton Company, Reno, NV.

Abstract

Akonni Biosystems has developed the simple and efficient TruTip automated extraction solution designed to isolate genomic DNA from Oragene DNA saliva collection kits in preparation for downstream genetic testing such as amplification, sequencing and microarray detection, currently for research use only (RUO). The tip-based extraction technology is paired with the advanced, proven and reliable Hamilton Microlab STAR liquid handling workstation for high throughput sample processing. High-quality genomic DNA was extracted using the TruTip method with comparable yields to industry leaders. Reproducibility studies demonstrated high precision with low standard deviations and no cross-contamination.

Introduction

The purification of genomic DNA is the necessary first step to genetic-based tests including pharmacogenomics, prenatal and newborn screening, genotyping, diagnostic studies and forensics. Though genomic DNA can be isolated from numerous clinical sample types, saliva is emerging as the sample matrix of choice for many research and clinical laboratories. Saliva offers the high quality of DNA similar to that obtained from blood, but without the invasive collection method or storage stability issues. When using the Oragene line of saliva collection kits from DNA Genotek, genomic DNA samples are stable at room temperature for years. Akonni Biosystems has developed an automated, high-throughput TruTip extraction technology as a simple, affordable and competitive solution for fast and efficient isolation of human genomic DNA from clinical samples (RUO).

TruTip technology uses a porous binding matrix embedded in a pipette tip (Figure 1) with chaotropic salt chemistry and eliminates the need for costly vacuum filtration, centrifugation or magnetic rod systems. The purified sample is free of inhibitors and contaminants and ready for any downstream detection method. Automating the extraction process on the Hamilton Microlab STAR platform offers a dependable, cost-effective solution for high-throughput workloads. The flexible platform can be customized for specific user requirements and workflows. TruTip technology's compact extraction workflow allows ample remaining deck space to integrate upstream or downstream processes in the same run. The 96-channel arm allows for high-throughput processing of 96 samples in less than 30 minutes, for 1,536 samples per eight-hour shift. In the following studies, we have demonstrated the high precision of the automated TruTip extraction technology in processing genomic DNA from low-volume saliva samples and its advantage over competitors.

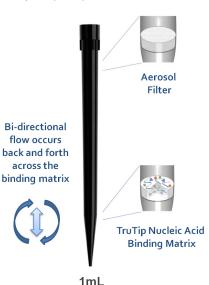


Figure 1: TruTip diagram

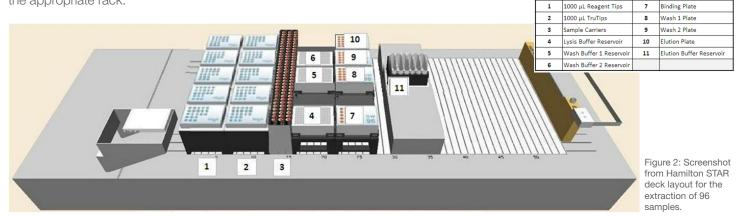


System and Materials:

8-channel liquid handling arm	
96-channel head	•
2 x Tip Carriers (TIP_CAR_480BC)	
3 x Sample Carriers (SMP_CAR_32_EPIL)	
2 x Plate Carriers (PLT_CAR_L5AC)	
x Multiflex Carrier containing:	
Other Consumables	Part Number
5 x 1 mL Hamilton filtered CO-RE 96-tip rack	Hamilton, cat# 23590
1 x 50mL Reagent Trough	Hamilton, cat# 18729
4 x 2 mL Deep 96-Well Plate, 4	USA Scientific, cat# 1896-280
4 x Reagent Trough	Fisher, cat# 14-222-41
Oragene® Discover Saliva Collection Kit	DNA Genotek, cat# OGR-50
5 x Reagent Trough	Fisher, cat# 14-222-41
Akonni TruTip Extraction gDNA Blood Kit Consumables	
1 mL Hamilton LPT TruTips (rack of 96)	
Akonni Lysis and Binding Buffer E	
Akonni Wash Buffer J	
Akonni Wash Buffer K	
Akonni Elution Buffer A2	

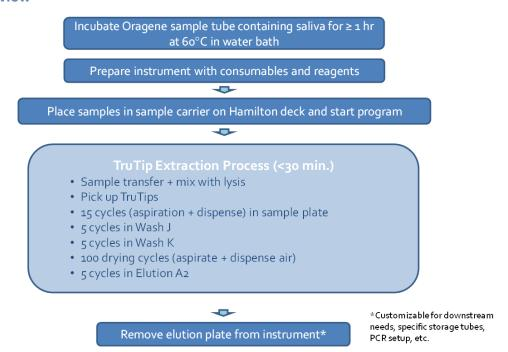
Sample, Reagent and Workstation Set-up

Oragene-preserved saliva samples were incubated for a minimum of one hour in the water bath at 60°C, as directed by the manufacturer. All carriers and consumables were placed onto the Hamilton STAR worktable, as shown in Figure 2. Reagents were poured into reagent troughs. Oragene Saliva Samples were pooled and aliquoted into 2 mL microcentrifuge tubes and placed in sample carriers on the deck (position 3). Alternatively, the entire Oragene tube can be placed directly on the system in the appropriate rack.





Workflow Overview



Results and Discussion Yield and Quality

Purification using the automated TruTip extraction method was compared directly to an industry leader's manual spin column extraction kit for blood and body fluids. Figure 3 illustrates the comparative yields of the two extraction methods with seven individual saliva donors. Yields observed for TruTip were 20% higher on average compared to the manual spin column kit. Absorbance spectra from isolated products resulted in 260/280 ratios that further indicate the high purity of the extracted samples (table in Figure 3). The TruTip extraction process generated higher molecular weight genomic DNA, as shown in Figure 4.

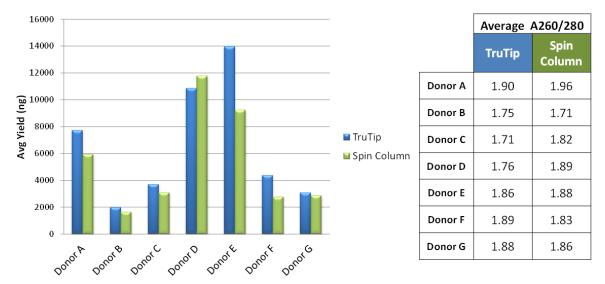


Figure 3: Comparison of extraction yields from the two isolation methods for seven individual donors. Replicate extractions of $400 \,\mu\text{L}$ individual donor saliva samples were extracted using the TruTip gDNA Blood Kit (n=3) and the spin column kit (n=3). The table (right) shows $260/280 \, \text{ratios}$ for each sample. Yields and purity ratios were determined from the absorbance at $260 \, \text{nm}$ and $280 \, \text{nm}$ using the NanoDropTM $1000 \, \text{Spectrophotometer}$ (Thermo Fisher Scientific).




Figure 4: Representative product gel comparing TruTip (TT) to spin column (SC) extraction methods using four donor samples from Figure 3. On percent TBE Gels (Lonza) were run at 96 V for 60 minutes. The ExACTGene 24kb Max DNA Ladder (Fisher Scientific) was used as a standard.

Reproducibility and Repeatability Study

TruTip quality was tested through extraction uniformity in a reproducibility study of 24 simultaneous extractions using pooled saliva. A repeatability study was also performed by running the method with the same sample over three consecutive days. Results from both experiments demonstrated highly uniform recovery, both tip to tip and over the course of multiple days as shown in Figure 5.

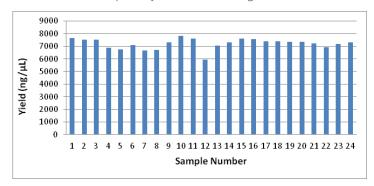
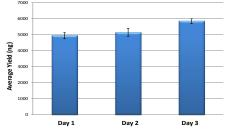


Figure 5. Average concentration of extracted products from 24 pooled saliva samples. Yields were determined by 260 nm absorbance readings on the NanoDrop $^{\text{TM}}$ 1000 Spectrophotometer.



Avg. Stdev	559
Avg 260/280	1.88

Figure 6. Average yield of extractions over three days (n=8 pooled Oragene saliva samples per day). Yields were determined by 260 nm absorbance readings on the NanoDrop™ 1000 Spectrophotometer.

Cross-contamination Study

A cross-contamination study was performed by alternating positive and negative samples across the sample plate for a total of 24 pooled saliva samples and 24 negative samples (1X PBS). Results demonstrated no carry-over between samples when processed on the Hamilton STAR automated system (Figure 7).

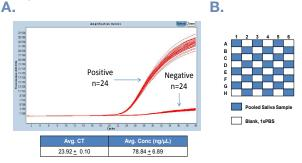


Figure 7. A) Real-time PCR results from the cross-contamination study. Twenty-four pooled saliva samples and 24 negative samples (1X PBS) were positioned in a checkerboard pattern in the sample plate according to plate map (B). Extracted products were amplified using the Quantifiler® Human DNA Quantification Kit by Life Technologies.

Conclusion

The workflow for high-throughput extraction of human genomic DNA from saliva is greatly simplified using Oragene Collection Kits with TruTip technology on the Hamilton Microlab STAR system with extraction of up to 96 samples in less than 30 minutes. The DNA is extracted reproducibly and is of high quality and purity compared to industry-standard spin column extractions. This kit is currently released for RUO.

Features and Benefits

- Fast extractions: 96 samples in less than 30 minutes, for a maximum throughput of 1,536 samples per eight-hour shift
- High-quality, pure nucleic acid isolated with excellent reproducibility
- Simple deck layout with throughput flexibility on the NIMBUS, STARlet, STAR and STARplus platforms
- Easily integrated with upstream or downstream processes
- Eliminates the need for costly vacuum filtration, centrifugation, or magnetic rod systems
- Fully automated protocol allows user to set up and walk away

Akonni Biosystems

400 Sagner Ave., Suite 300 Frederick, MD 21701 Phone: (301) 698-0101 info@akonni.com

All trademarks are owned and/or registered by Hamilton Company. All inghits reserved.

Oragene®, TruTip®, NanoDrop™ is a trademark or registered trademark of Akonni in the U.S. and/or other countries.

Quantifiler® is a trademark or registered trademark of Life Technologies in the U.S. and/or other countries.

Lit. No. L50153 © Hamilton Robotics — 01/2013 Printed in U.S.A.

HAMILT®N

Web: www.hamiltonrobotics.com
USA: 800-648-5950
Email: infoservice@hamiltonrobotics.com

United States
Tel: +1-775-858-3000
United Kingdom & Ireland
Tel: +44 (0)121-717-0199

China
Tel: +86-21-6164-6567

Ind
France
Tel: +33 (01) 69751616

Italy
Tel: +39-39-689-33-93

Denmark, Norway, Sweden, Finland Tel: +45-70-26-4499 Germany, Switzerland, Austria, Benelux